

This user manual is provided as a free service by FixYourDLP.com. FixYourDLP is in no way responsible for the content of this manual, nor do we guarantee its accuracy. FixYourDLP does not make any claim of copyright and all copyrights remain the property of their respective owners.

About FixYourDLP.com

FixYourDLP.com (http://www.fixyourdlp.com) is the World's #1 resource for media product news, reviews, do-it-yourself guides, and manuals.

Informational Blog: http://www.fixyourdlp.com Video Guides: http://www.fixyourdlp.com/guides User Forums: http://www.fixyourdlp.com/forum

FixYourDLP's Fight Against Counterfeit Lamps: http://www.fixyourdlp.com/counterfeits

Sponsors:

FixYourDLP.com

Sponsored by DM

RecycleYourLamp.org – Free lamp recycling services for used lamps: http://www.recycleyourlamp.org

Lamp Research - The trusted 3rd party lamp research company: http://www.lampresearch.com

Discount-Merchant.com – The worlds largest lamp distributor: http://www.discount-merchant.com



Due to constant research, the information in this manual is subject to change without notice.

Produced by BARCO NV, Oct. 2002. All rights reserved.

Trademarks are the rights of their respective owners.

FixYourDLP.com

SCOUNT-MERBARCO n.v./Projection Systems (800) 281-8860 Noordlaan 5 THE TRUSTED SOURCE FOR B-8520 Kuurner LAMPS AND ACCESSORIES Belgium

Tel : +32/56/368211 Fax : +32/56/351651 E-mail : sales.bps@barco.com Visite Barco at the web : http://www.barco.com

Printed in Belgium

Caution

<u>/</u>]\

This frame is designed for use only with the Barco Cine Versum series projectors. Use with other appliances may result in instability causing possible injury.

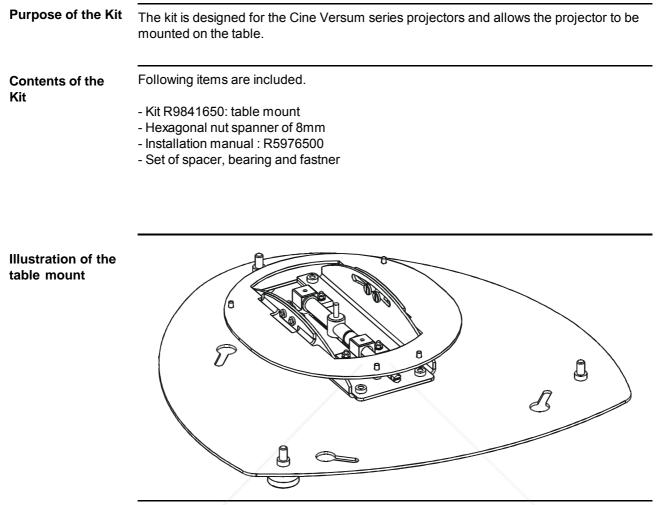
Warning



The table should be capable of supporting a weight of at least 25 kg (55LB) Improper installation may result in serious personal injury and damage to the projector.

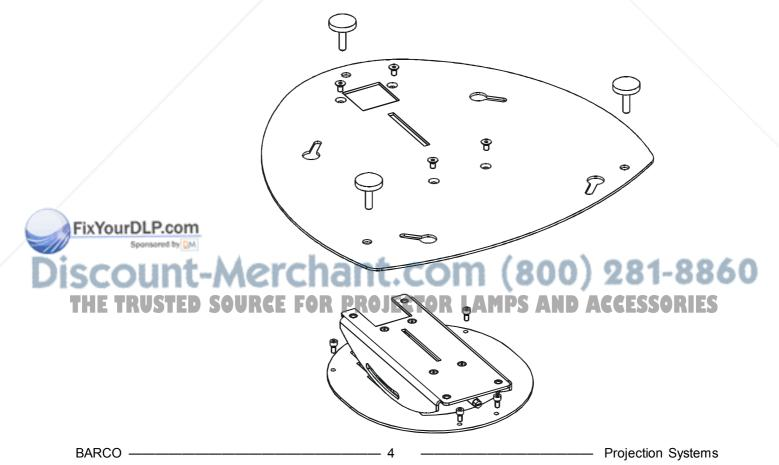


Description and Contents of the kit



Remark

Disassembled the above kit into two parts, the table plate and the base plate as shown.

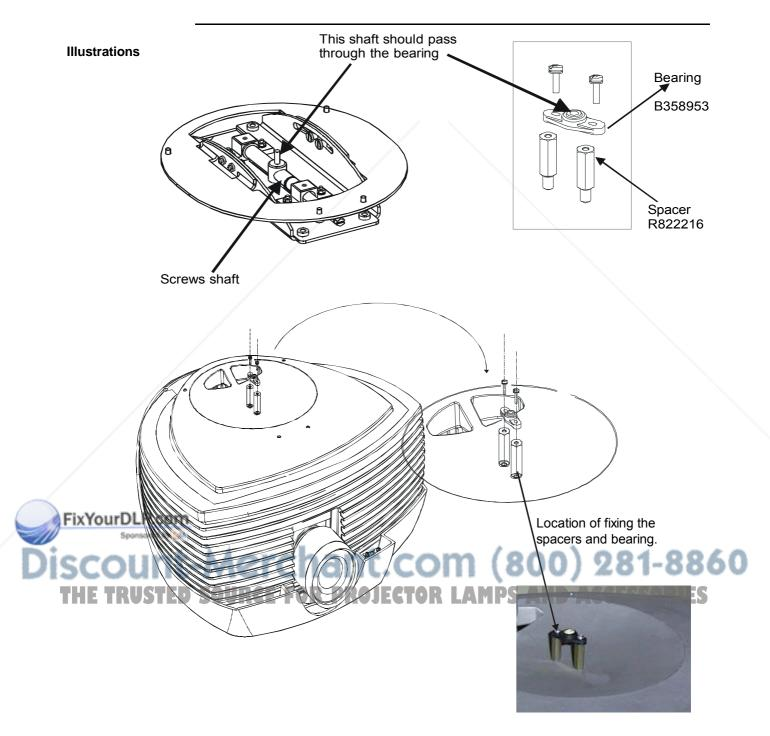


Mounting the Assembly

Mounting the base plate to the projector

Assemble the base plate to the projector as shown.

Step	Action	Image
1	Fix the spacer and bearing on the underside of the projector as shown.	1
2	While fixing the base plate to the projector take care that the lead nut shaft passes through the bearing while assem- bling. If necessary shift the lead nut by rotating the lead shaft screw with the nut spanner.	2



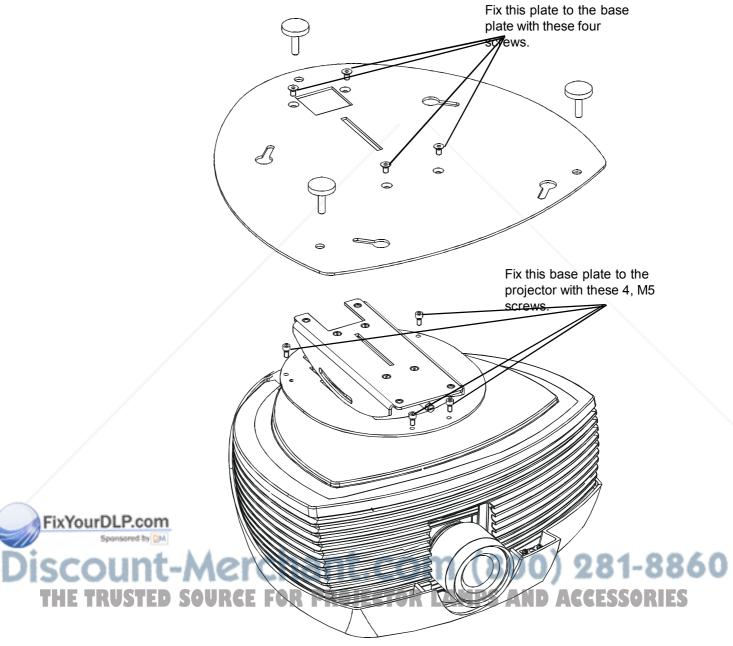
- 5

Mounting the Assembly

What has to be done	Fix the base plate to the projector. Then fix the main table plate to the projector base plate as shown.
Necessary Tools	Hexagonal key (n°4), flat screwdriver
Centering the table mount	Determine the position of installing the projector and place the required talbe or platform in the correct place. This table should be strong enough to carry a load of 25kgs.

Illustrations

Fix these legs at the end.



Adjustments

What has to be done	Place and position the projector in the desired place and adjust the alignment as per the image requirement. The vertical tilt of the projector can be achieved by rotating the shaft screw with the hexagonal spaner as shown.
Necessary Tools	Nut spanner 8mm.
Adjustment	Adjust the projector alignments until the desired image is obtained. Tighten all the bolts after the desired image is achieved.

Illustrations







This user manual is provided as a free service by FixYourDLP.com. FixYourDLP is in no way responsible for the content of this manual, nor do we guarantee its accuracy. FixYourDLP does not make any claim of copyright and all copyrights remain the property of their respective owners.

About FixYourDLP.com

FixYourDLP.com (http://www.fixyourdlp.com) is the World's #1 resource for media product news, reviews, do-it-yourself guides, and manuals.

Informational Blog: http://www.fixyourdlp.com Video Guides: http://www.fixyourdlp.com/guides User Forums: http://www.fixyourdlp.com/forum

FixYourDLP's Fight Against Counterfeit Lamps: http://www.fixyourdlp.com/counterfeits

Sponsors:

FixYourDLP.com

Sponsored by DM

RecycleYourLamp.org – Free lamp recycling services for used lamps: http://www.recycleyourlamp.org

Lamp Research - The trusted 3rd party lamp research company: http://www.lampresearch.com

Discount-Merchant.com – The worlds largest lamp distributor: http://www.discount-merchant.com